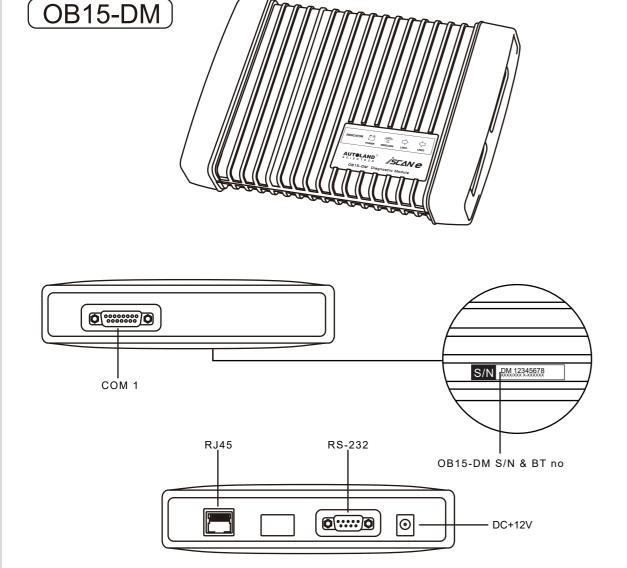
15CAN @ On-Line System Quick Start

iSCAN-e On-Line Diagnostic

- 1. The Smart phone or tablet requires internal storage 32G or above, and Android 6.0.
- 2. Download iSCAN-e Online app from our official website at www.autolandscientech.com, under iSCAN-e section.
- Connect OB15-DM to vehicle.
- 4. Launch iSCAN-e Online app, connect the app to OB15-DM via Bluetooth.
- 5. Start to diagnose vehicle.

Features



• The Smart phone or tablet requires internal storage 32G or above, and Android 6.0.

Connection

1. The Smart phone or tablet download the iSCAN-e Online app from our official website at www.autolandscientech.com. under iSCAN-e section.





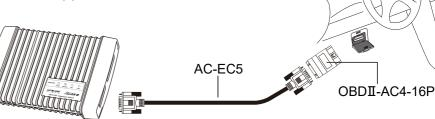
iSCAN e

iSCAN e Software Download

- ◆ iSCAN-e Offline app
- ◆ iSCAN-e Online app
- * The Smart phone or tablet requires internal storage 32G or above, and Android 6.0.
- 2. Connect OB15-DM to the vehicle with AC-EC5 & OBD-II adaptor.
- 3. Turn on the Bluetooth feature on the Android device. Launch iSCAN-e Online app, and connect the app with OB15-DM via Bluetooth.







4. iSCAN-e system automatically searches and pairs to OB15-DM's Bluetooth.

After completing the connection, please enter user & password to Login.

to enter password to start diagnosis.



Login to the main page, select SET UP and then enter "Online Activation / YUP Renewal"













Vehicle Selection

Asia Option

Europe Option


5. Diagnostic











Vehicle information

Read fault code

Data stream

Waveform comparison